




LET'S TALK TULSA PARKS


Virtual Community Meeting with District 8 | Tuesday, October 13, 2020



INTRODUCTIONS







MEETING GOALS

- Provide background information, data & context to help us make informed decisions
- Gather feedback & input to help us prioritize funds & projects
- Identify gaps, issues, ideas & opportunities




MEETING PROTOCOLS

- Muting & talking
- Questions & comments
- "ELMO" & follow-up
- Words & intentions
- Community mindset







AGENDA

- Overview of community & district parks & recreation
- Capital funding & projects to repair & improve
- Small group discussions & open feedback
- Next steps



CHAT/COMMENT POLL: "What Tulsa park do you or your household visit most often?"

TULSA'S FOUR PARK SYSTEMS









TULSA PARKS AT A GLANCE



50+ Miles of Trails

Walking / Running Trails Equestrian trails at Mohawk Park



135 Parks

8,652 Acres of park land 72 Picnic shelters 22 Parks with Dedicated Gardens

Park Play Amenities

94 Playgrounds 6 Parks with Adult Fitness Equipment 104+ Sports Courts 185 Sports Fields



Aquatic features 7 Park fishing ponds/lakes 5 Pools 31 Splash pads & water playgrounds





100 Full Time Parks Employees

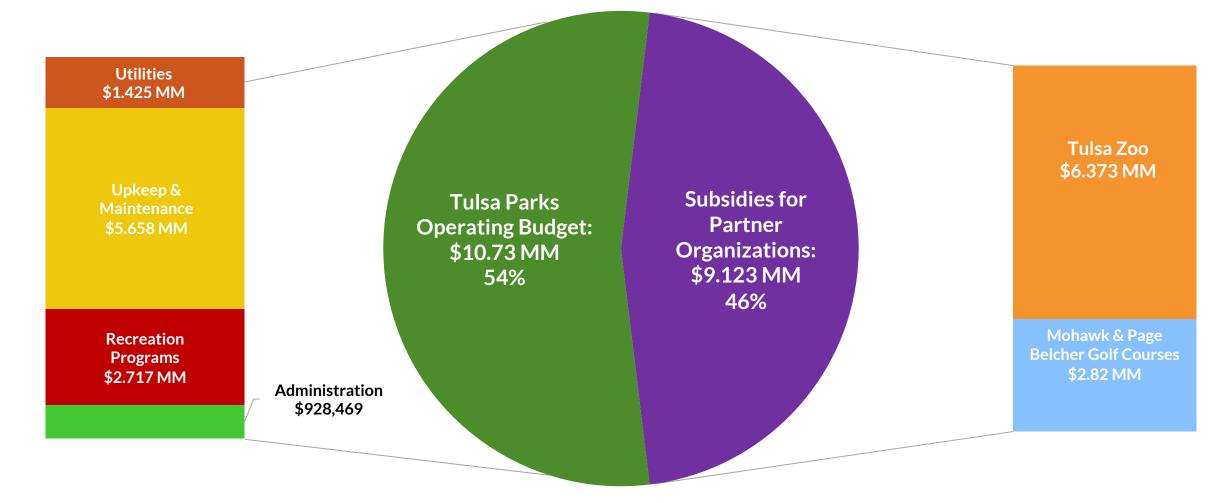
7 employees on our Administration Team 33 employees supporting recreation programs 60 employees supporting operations & maintenance



Recreation Facilities & Programs

8 Community & Specialty Centers 5 Indoor gymnasiums 5+ fitness & weight rooms 200+ recreation programs

CURRENT BUDGET ALLOCATIONS: FY 20/21



Total Budget: \$19.92 MM

THE DIFFERENCE & IMPACT TWO DECADES MAKE

TULSA PARKS IN 2000

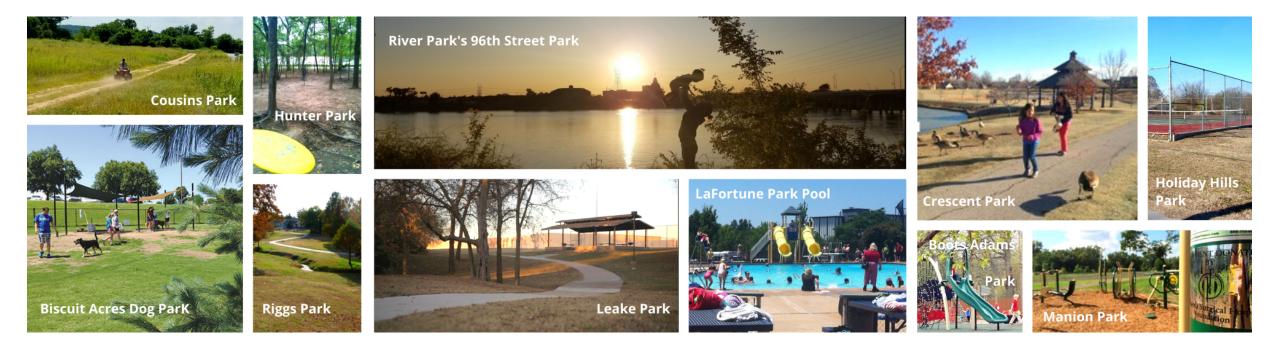
- 123 Parks
- 6,000 Acres of park land
- 15 Community centers
- 4 Theatres/Specialty Centers
- 494 recreational program offerings per season
- 306 full-time employees
- 248 part-time & contract employees

TULSA PARKS IN 2020

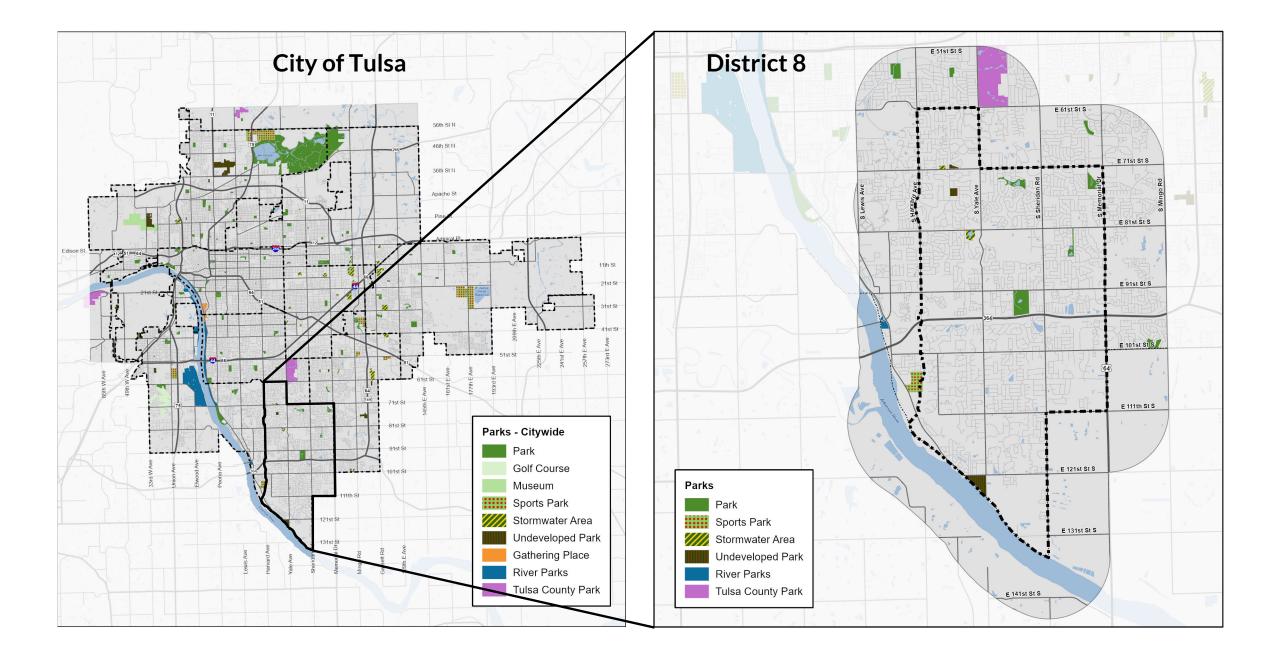
- 135 Parks
- 8,652 Acres of park land
- 6 Community centers
- 2 Specialty Centers
- 214 recreational program offerings per season*
- 100 full-time employees
- 68 part-time & contract employees

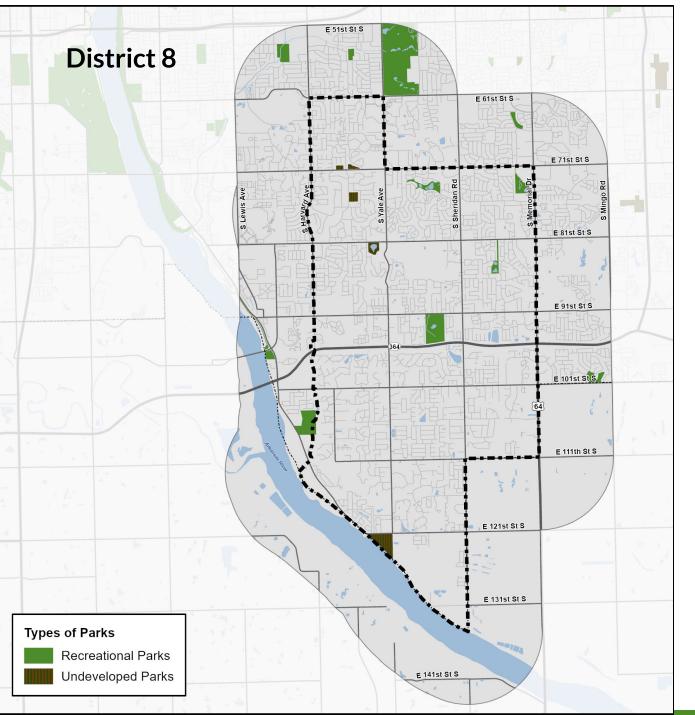
* This number is based on a typical season. Due to COVID-19, we have used 1999 vs. 2019 data here.

DISTRICT 8 PARK OVERVIEW



CHAT/COMMENT POLL: "What Tulsa park is closest to where you live?"





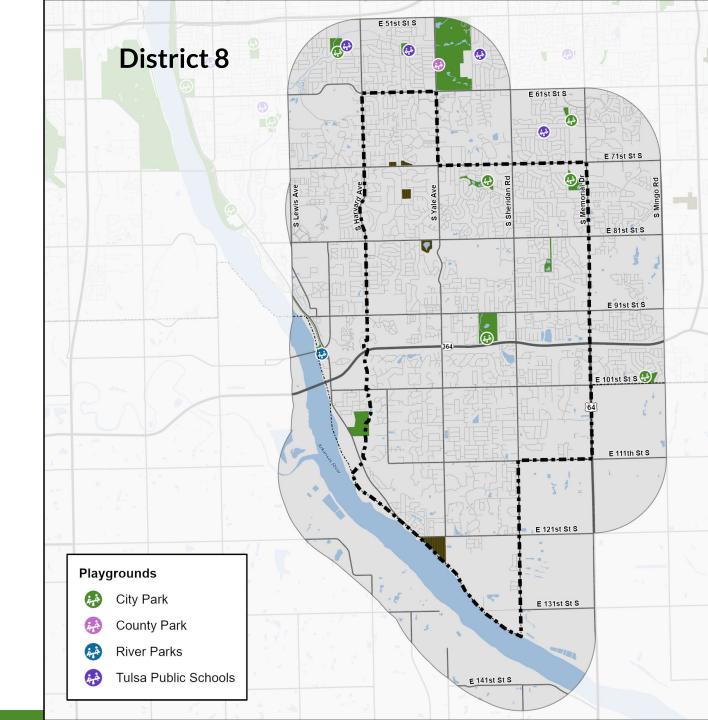
PARKS SERVING DISTRICT 8 (within 1 mile)

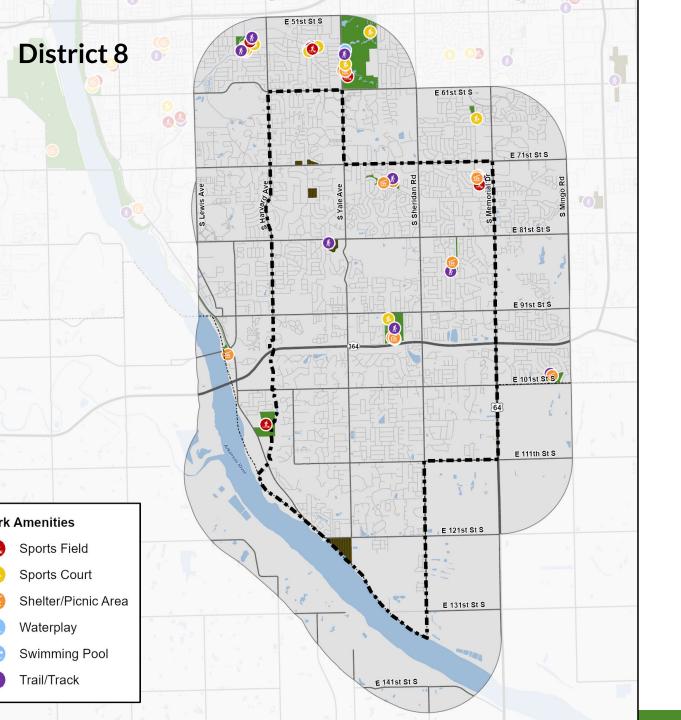
- 11 Developed recreational parks with amenities
- 5 areas of undeveloped park land

Parks Serving District 8	Within Council District	Play Amenities	Picnic Shelter / Area	Restrooms	Sport Courts (Tennis / Basketball)	Sports Fields	Water Play Amenities (Pools/Splash Pads/Water Playgrounds)	Trail or Walking Loop	Community Center
Boots Adams Park 6441 S. 76th E. Ave.	7	х			х			х	
Cousins Park 4514 E.121st St.	8								
Crescent Park 8501 S. 71st E. Ave.	8		х					x	
Holiday Hills Park 4111 E. 54th St.	9				х	х		x	
Hunter Park 5804 E. 91st St.	8	х	х	х	х	х	х	x	
LaFortune Park	9	х	х	x	х	х	×	х	х
Leake Park 7714 E. 71st St.	8	х	х		х	х		х	
Manion Park 3003 E. 56th St.	9	х	х		х	x	х	х	
Minshall Park 7404 S. Kingston Ave.	8	х	Х					х	
Paul Johnson Park 7433 S. Pittsburg Ave.	8								
Riggs Park 9207 E. 101st St.	7	х	х					х	
River Parks 96 th Street Park & Trail	2	х		х				x	
Torcia Oliver Soccer Complex 10519 S. Delaware Ave.	2		х	х		х			

PLAYGROUNDS SERVING DISTRICT 8 (within 1 mile)

- 6 City park playgrounds
- 2 playgrounds managed by other park systems
- 4 TPS public access playgrounds





PARK AMENITIES SERVING DISTRICT 3 (within 1 mile)

- 6 parks with sports fields (soccer, baseball, and/or football)
- 6 parks with sports courts (tennis, pickleball and/or basketball)
- 9 parks with picnic shelters and/or areas (table or grill)
- 3 parks with water play amenities (pools, splash pads and/or water playgrounds)
- 11 parks with trails and/or walking loops

ZOOM SNAP POLL: What surprised you the most from the district overview we just went through?

- The number of parks serving District 8

- The different types of parks and/or park management systems
 - The number and/or locations of playgrounds
 - The number and/or locations of park amenities

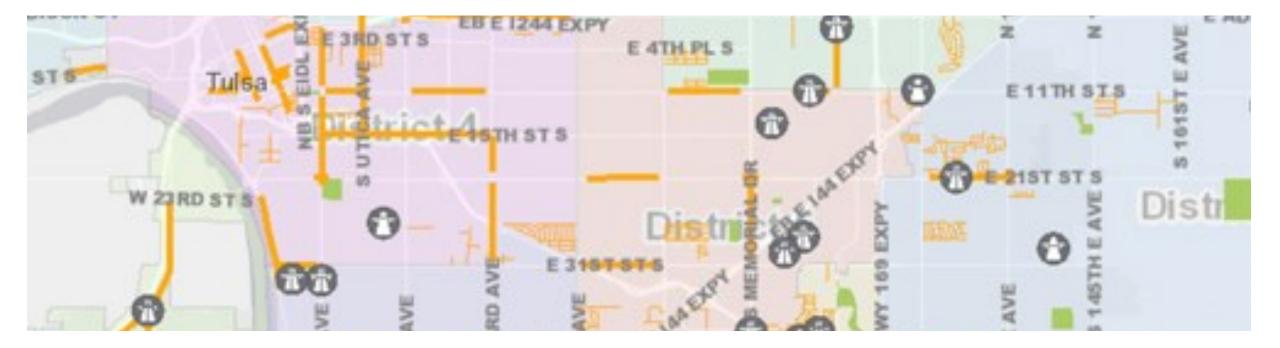
-Something else

- None of it surprised me

BREAK & AUDIENCE QUESTIONS



CAPITAL FUNDING & PROJECTS



CAPITAL FUNDING PACKAGES & TULSA PARKS ALLOCATIONS

In 2013, Tulsans approved \$918.7 million in funding for City improvements projects. In 2019, Tulsans renewed the package with an additional \$639 million.

\$30 million of the additional funding is allocated to Tulsa Parks for dedicated project, deferred maintenance repairs and additional improvements.



2014 Improve Our Tulsa (IOT1) Funding & Projects

As part of the initial Improve Our Tulsa funding package, Tulsa Parks was allocated \$34.94 MM for the following projects:

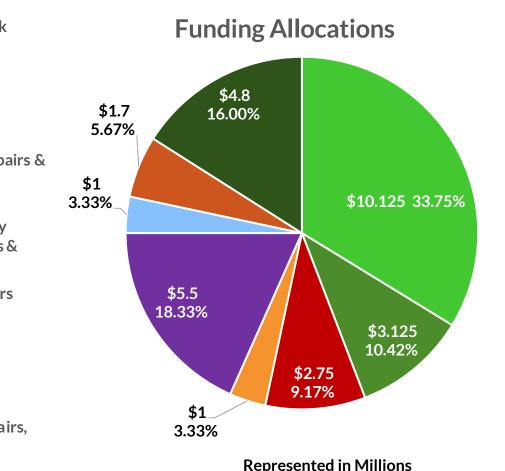
Parks: \$1.975 MM	Playgrounds: \$7.3 MM	Restrooms: \$400,000	Pools: \$13.11 MM
 Cousins Park renovations, including: New Pioneer Village complete with historic buildings, trails, restrooms and infrastructure. 	 4 playgrounds completed 4 playgrounds currently in construction phase 15 playgrounds on hold 	 Restrooms Improvements at Hunter Park, including: Renovate and expand existing restroom facility. 	 3 pools completed Reed pool currently in construction phase Berry Pool is next

IMPROVE OUR TULSA PARKS PROJECTS

- Park Facility Repairs & Improvements
- Fred Johnson Park Rehabiliation
- Ben Hill Park Improvements
- Mohawk Park Repairs & Renovation
- Park Play Amenity Repairs, Upgrades & Additions
- Parking Lot Repairs

Swan Lake

 Tennis Court Repairs, Repurposing & Replacement



Dedicated Project Funding

- Ben Hill Park Improvements
- Fred Johnson Park Rehabilitation
- Mohawk Park Repairs & Renovation
- Parking Lot Repairs
- Swan Lake

Broad Category Project Funding

- Park Facility Repairs & Improvements
- Park Play Amenity Repairs, Upgrades and/or Additions
- Sports Court Repairs, Repurposing and/or Replacement

Deferred Facility Maintenance Category	One Time Repair Cost
HVAC	\$2,336,754
Roofs	\$5,477,316
Security Updates	\$918,288
TOTAL COST	\$8.732 MM
Other Facility Maintenance Category	Annual Repair & Maintenance Costs
Bathroom Fixtures	\$2,000
Ceilings	\$45,000
Doors	\$6,250
Electrical	\$35,000
Flooring	\$72,000
Shelters	\$50,000
Wood/Millwork	\$1,000
TOTAL COST	\$252,350 per year
GRAND TOTAL COST AFTER 6 YEARS	\$10.246 MM

FACILITY REPAIRS & IMPROVEMENTS

- \$8.732 MM of the IOT money is needed to make essential safety repairs to roofs, HVAC equipment, and security updates.
- To complete the other annual repairs and maintenance, we would surpass the \$10.125 MM allocated from IOT2 by ~\$121,000



OUTDOOR PLAY:

REPAIRS, REPLACEMENT & ADDITIONS

- \$1.19MM is already allocated to replace 1 playground and 3 water playgrounds that are no longer safe.
- 13 playgrounds are in poor condition and could be either repaired or replaced. Depending on which, it would cost \$1.95-\$3.03 MM total.
- This leaves ~\$1.165-\$3.025 MM available to:
 - Repair or replace other play amenities
 - Replace a play amenity with something else that better serves the community
 - Install additional park amenities

Play Amenities	Typical Repair Cost	Typical Replacement Cost
Playground	\$100,000	\$200,000
Splash Pad or Water Playground	\$120,000	\$500,000
Additional Amenities	Typical Construction Cost	Details
Tennis Court	\$345,000	Fenced double court with lights
Bathrooms	\$225,000	Includes new utilities
Half Mile Trail	\$110,000	6ft. wide, paved asphalt
Swing Set	\$55,800	4 swings
Lighting Around Playgrounds	\$42,000	6 solar lights
Adult Fitness Equipment	\$95,000	
Picnic Area/Shelter	\$27,500	Includes small shelter, picnic table & grill
Community Garden	\$6,000	Excludes maintenance or staff costs

ZOOM SNAP POLL: What option(s) would you want to see for the park playground(s) closest to your household?

-The current playground is fine as is -Repair current playground -Replace with a similar playground -Upgrade to a different kind of playground -Replace current playground with a different park amenity -Add an additional amenity to the park -Something else

City Parks serving District 8 with Sports Courts	Court Repair Type	Cost to Repair
Boots Adams Park	Basketball	\$18,200
Holiday Hills Park	Tennis	New in 2018
Hunter Park	Basketball	\$40,000
Leake Park	Tennis	\$85,980
Manion Park	Basketball Tennis	\$29,000 \$73,160
TOTAL COST		\$246,340

SPORTS COURTS:

REPAIRS, REPURPOSING & REPLACEMENT

Typical costs of repairs or alternatives based on a 2-court tennis facility:

- Convert to an adult fitness course: \$185,000
- To Repair/Renovation: ranges from \$36,600 to \$86,000 depending on concrete or asphalt courts (asphalt being more expensive to repair)
- Convert to multi-sport court: \$83,000
- Remove to provide green space: \$40,000
- Convert to Community Garden: ~\$6,000

ZOOM SNAP POLL: What option(s) would you want to see for the park tennis court closest to your household?

-The current tennis court(s) is/are fine as is -Repair the tennis court(s) -Replace the tennis court(s) -Convert the area into another park amenity -Remove the tennis court(s) to create more green space -Add additional court(s) -Something else

BREAK & AUDIENCE QUESTIONS



SMALL GROUP DISCUSSIONS



WHAT DO YOU WANT TO TALK ABOUT?





RECREATION FACILITIES & PROGRAMS?



WHILE WE'RE IN BREAKOUT ROOMS, YOU CAN STILL GIVE YOUR INPUT & FEEDBACK

- Take our public survey using this QR code
- Email <u>letstalktulsaparks@cityoftulsa.org</u>
- Call 596-PARK (7275) and select option 4
 to leave a voicemail
- Post your questions, input, feedback or ideas in the comments of this video










FINAL FEEDBACK & AUDIENCE QUESTIONS





NEXT STEPS

FOR YOU:

- Take our public survey at www.cityoftulsa.org/letstalktulsaparks
- Call 596-PARK (7275) or email your general feedback & ideas to letstalktulsaparks@cityoftulsa.org

FOR TULSA PARKS:

- Complete virtual community meetings for each City Council district
- Publish public feedback report
- Recommend prioritized Improve Our Tulsa projects & funding to City Council
- Update Tulsa Parks master plan

